Training and pre-interventional models for endovascular treatment of intracranial aneurysms



UNIVERSITÄTSSPITAL BERN HOPITAL UNIVERSITAIRE DE BERNE BERN UNIVERSITY HOSPITAL



PD Dr. med. P. Mordasini, MSc

NEUROZENTRUM Neurocentro | Neurocentro

Inselspital Universitätsspital Bern Universitäre Psychiatrische Dienste Bern

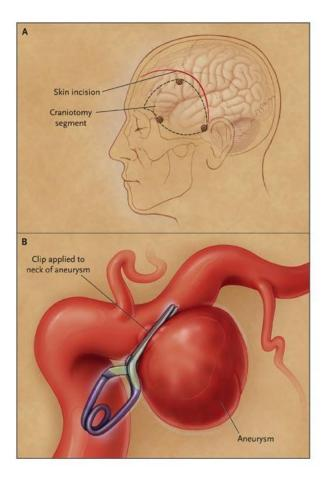
Neurochirurgie Neurologie Neuropädiatrie Neuroradiologie Psychiatrie

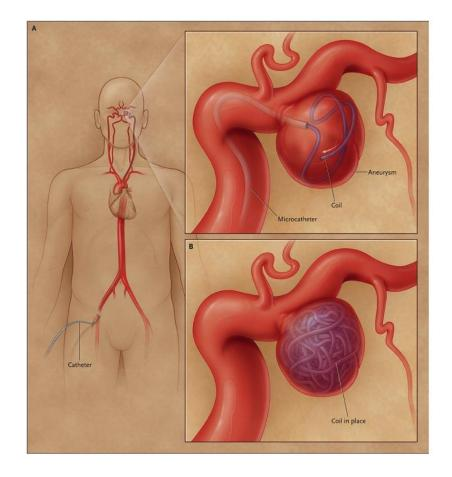
University Institute of Diagnostic and Interventional Neuroradiology
University Hospital Inselspital Bern

pasquale.mordasini@insel.ch

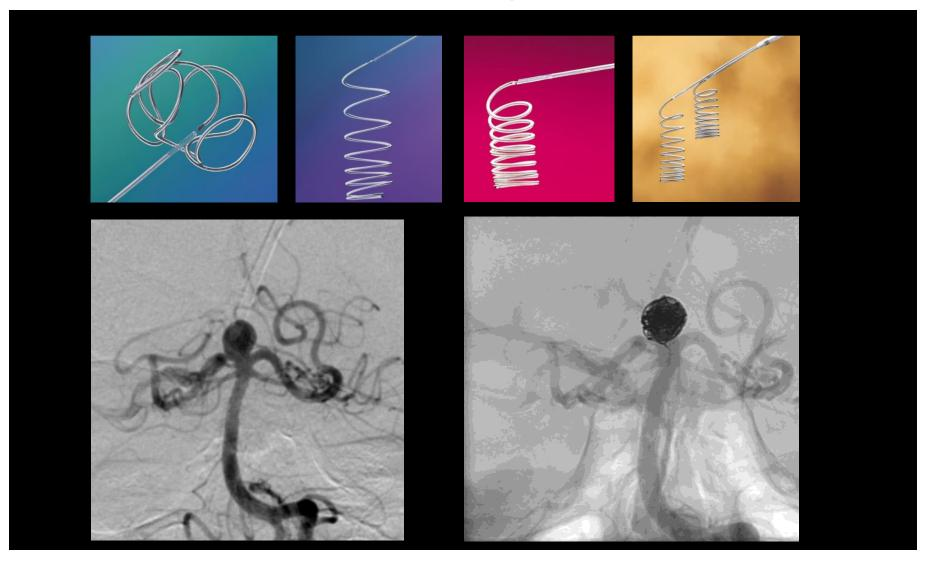
Treatment of intracranial aneurysms

Clipping and endovascular treatment (coiling)





Coiling



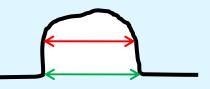
Complex aneurysm treatment

Aneurysm morphology:

broad/wide neck



width of dome/width of neck: applicability of endovascular treatment



Dome-to-neck ratio < 2
coiling without remodeling techniques
difficult

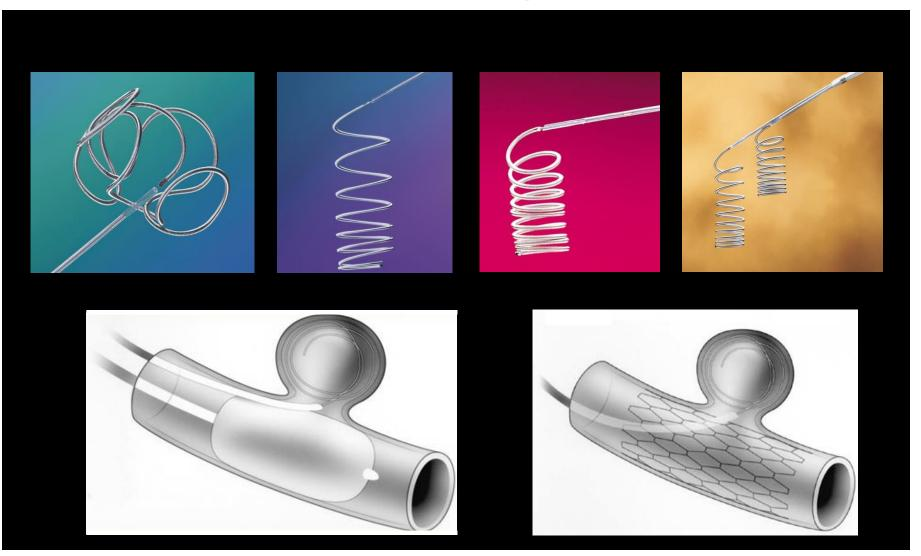
- form (saccular vs fusiform)



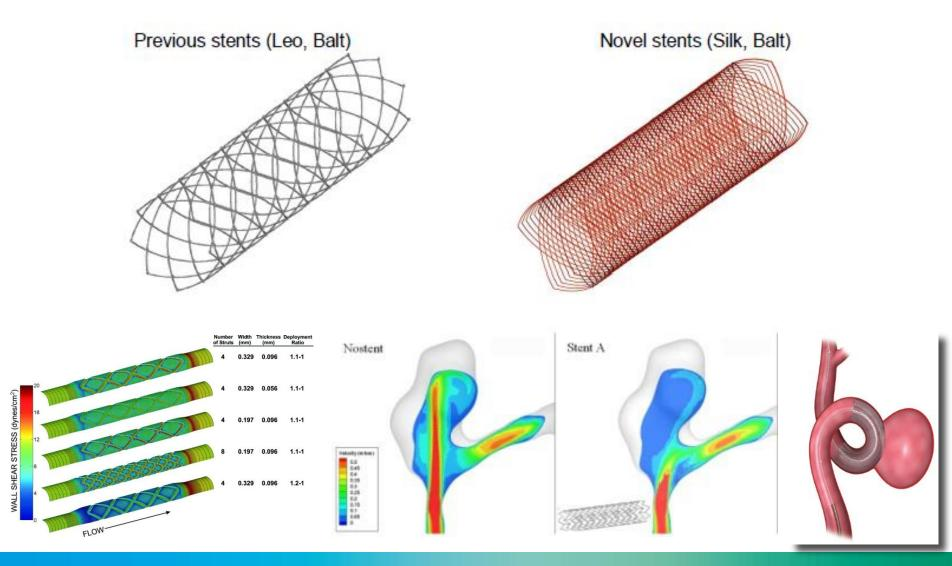
 incorporated branches into the aneurysm sac or neck



Coils and Remodeling Techniques



Flow Diverter Stents



Flow Diverter Stents




Current way of teaching endovascular aneurysm treatment

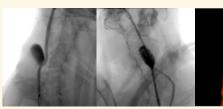
- Supervised learning-by-doing in the clinical setting
- Computer simulators



In-vitro models





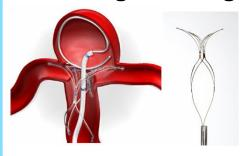






Approach using models

- Training / pre-interventional planning of complex aneurysm procedures using different treatment techniques:
 - patient-specific model / anatomy
 - as close to real-world experience as possible (friction, navigability)
 - affordable production costs and efforts
- Testing / training of novel devices









Puls rider

pConus

WEB

eClips

